We measure it.



# Transmitter for greenhouses and laboratories

testo 6631

P2A software for parameterization, adjustment and analysis saves time and costs in commissioning and maintenance

Integrated ventilator allows targeted flow impact onto the sensor, enabling the recording of an averaged climate inside the greenhouse cell

Quick and easy ventilator replacement with ventilator drawer assembly and plug-in connection

Easy exchange of sensor filter

Protection of the electronics and sensor from humidity influences (e. g. sprinkler)







The testo 6631 transmitter was developed specially for monitoring critical ambient conditions in greenhouses, e.g. for bio research purposes. Precise and reliable humidity measurement is indispensible in these applications, in order to avoid costs caused by failed experiments.

Process security and system availability, among the most important factors in experimental plants, are supported by a number of properties of the testo 6631 bio research transmitter.



# Technical data

# Measurement parameters

# Humidity

Units	%RH
Measuring range	0 to 100 %RH (not for high humidity processes)
Measurerment uncertainty*	±2.5 %RH (0 to 90%); 4.0 %RH (90 to 100%)
Sensor	Testo humidity sensor, plug-in; exchangeable by customer, subsequent 2-point adjustment required
Response time	Humidity max. 5 sec. (t63) (with protective cap and ventilator in operation)
Temperature	
Units	°C/°F
Measuring range	-10 to +60 °C (observe operating temperature)
Measurerment uncertainty	±0.5 °C
Sensor	NTC
Inherent warming	0.6 °C (with M01 and M03)
Response time	Temperature max. 20 sec. (t63) (with protective cap and ventilator in operation)

# Inputs and outputs

#### Analog outputs

Analog outputs	
2 channels (humidity and temperature)	
4 to 20 mA (2- or 4-wire)	
1/s	
12 bit	
<500 Ω	
Mini DIN for P2A software	
24 V ±10%	
<1A (ventilator + transmitter)	
2-wire plug manufacturer (Euchner) 4-wire plug manufacture (Tuchel- Amphenol)	

<sup>\*</sup> Measurement uncertainty calculation according to GUM (Guide to the Expression of Uncertainty in Measurement):

The following uncertainties are used in the calculation:

- Hysteresis
- Linearity
- Reproduceability
- Adjustment site/factory calibration
- Uncertainty contribution of the test site

# General technical data

## Design

_ cc.g	
Material / colour	Plastic/white, UV-proof, high chemical resistance
Dimensions	105 x 139 x 225 mm
Weight	0.8 kg
Display	
Display	Optional: 2-line LCD with clear text line
Resolution	0.1 %RH or 0.1 °C/°F
Operation	
Parameterization	via P2A software
Miscellaneous	
Protection class	Transmitter IP65; housing IP33
EMC	EMC DIN EN 61000-6-2 (interference susceptibility) and DIN EN 61000-6-3 (interference emission)

# **Operating conditions**

Operating temperature (sensor)	0 +50 °C
Storage temperature	-20 +70 °C

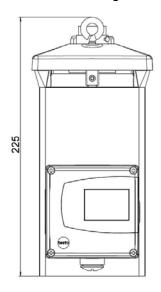
# Ventilator

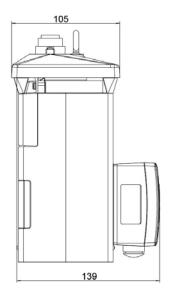
Max. volume flow	46.80 m <sup>3</sup> /h; 13 l/s
Noise level (unobstructed)	30 dB(A)
Life expectancy	37,000 h (40 °C)
Ventilator housing / vane	Metal / metal
Bearing system	Plain bearing
Service	Ventilator installed in lower section with plug-in connection, in order to be exchangeable in case of service



# Technical drawings / Connection plan

# **Technical drawings**

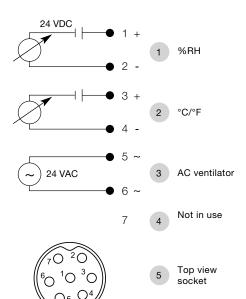




# **Connection plan**

# 2-wire technology

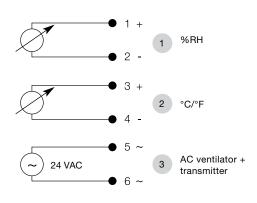
Plug manufacturer Euchner Cable socket\*; Type BS 7K Pin socket\*; Type SD 7K

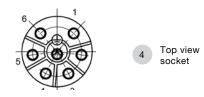


DC: Supply transmitter AC: Supply ventilator

# 4-wire technology

Plug manufacturer Tuchel-Amphenol Cable socket\*; Type 01630D00610010 Pin socket\*\*; Type Eco mate instrument plug





AC: Supply transmitter and ventilator

<sup>\*</sup> The cable socket is not included in delevery

<sup>\*\*</sup> Installed in instrument ex-works



# **Options / Ordering example**

### The following options can be specified for the testo 6631:

BXX Analog output / supply

CXX Display

FXX Humidity units

GXX Temperature units

MXX Protective cap selection

### **BXX** Analog output / supply

B01 4 to 20 mA (2-wire) with separate ventilator supply

B06 4 to 20 mA (4-wire) with built-in ventilator supply

### CXX Display/menu language

C00 without display C01 with display

### **FXX** Humidity units

F01 Relative humidity

# **GXX** Temperature units

G02 Temperature (°C)

## G03 Temperature (°F)

MXX Protective cap selection
M01 Sintered stainless steel filter

M03 Sintered PTFE filter

M05 Plastic filter

# **Ordering example**

Order code for transmitter testo 6631 with the following options:

- 4 to 20 mA (2-wire)
- with display
- %RH / °C
- Sintered PTFE filter

0555 6631 B01 C01 F01 G02 M03

# (주)누비콤

**서울본사** 서울특별시 영등포구 경인로 775(문래동 3가, 에이스하이테크시티 3동 201호) TEL: 070-7872-0701 FAX: 02-2167-3801 E-mail: sales@nubicom.co.kr

### 고객지원센터

TEL: 070-7872-0701, 080-801-7880 FAX: 02-2167-3802 E-mail: oft@nubicom.co.kr

### 대전 사무소

대전광역시 유성구 대덕대로 593(도룡동 386-2) 대덕테크비즈센터 203호 TEL: 070-7872-0712 FAX: 042-863-2023 E-mail: inyeom@nubicom.co.kr www.testo.co.kr www.nubicom.co.kr www.itestoshop.co.kr