



DATA LOGGER LR5000 Series



Complete Line of Easy-to-Use Compact Loggers with Expanded Memory

The new HIOKI compact data logger series easily records temperature, voltage, current, and instrumentation signals over long periods. Carried over from its highly reputed predecessor, this series includes features and functions such as 7 times the recording capacity of former models, data import during recording, continuous measurement even during battery replacement, and intuitive PC software. Flexible and easy-to-use at single and multiple locations, the new HIOKI compact data logger series is ideal for any application that requires simple set-up but long-term, reliable recording capabilities.








Meet a Wide Variety of Data Logging Applications Instrumentation Logger / Voltage Logger Record fluid flow such as for water, gas and oil. Measure flow meter output signals to Temperature Logger /Humidity Logger monitor flow trends. Manage the temperature and humidity in offices and factories.\Visually monitor the data to save on airconditioning and heating costs. Clamp Logger Manage the current consumption of plant and building equipment. Visually monitor power costs to efficiently conduct energyand cost-saving activities. SED (-) (+) (B) Use as a Voltage Logger to record pyranometer output for Use as a Clamp Logger and leakage sensor to record and monitor leakage trends. evaluating insulation.





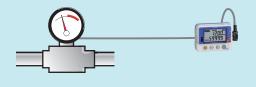
Voltage logger has a Preheat function

Use as a Temperature Logger to record warehouse temperatures for visually monitoring temperature changes of products and goods.





Use as an Instrumentation Logger to record pressure sensor output and monitor fluctuations in air or oil pressure.



Easy operation in just I steps!



Install a Data Logger, set an interval, and start measuring.

Easy to start recording



for two seconds to start recording.

Unlimited installation capabilities









Kickstand (included, except for Model LR5051)



Transfer data from Data Logger to PC



Communication Adapter

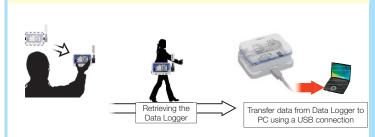
or

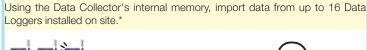
Data Collector



Communication Adapter LR5091

Grab the Data Logger from the worksite and connect to a PC.







Data Collector LR5092-20





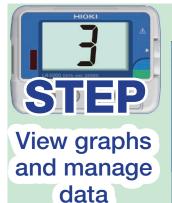
* Data for up to 16 channels can be stored. Combine up to 16 single-channel Data Loggers (Models LR5011, LR5031, LR5041, LR5042, and LR5043), or up to eight 2-channel Data Loggers (Models LR5001, and LR5051).

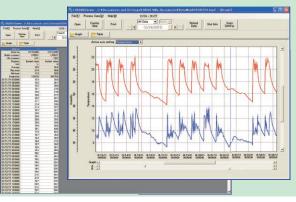
Using an optional SD Memory Card, the amount of data that can be imported is practically limitless.

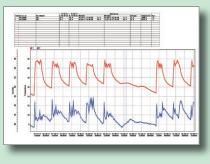




View data graphically and easily print using the bundled software.







Advanced Features and Functions

Install Almost Anywhere

Easily mount the light-weight, pocket-sized loggers in tight spaces.



Actual size

Easy-to-see dual display

Temperature and humidity or current channels can be displayed. View maximum and minimum values while measuring.

Moist environments

IP54 splash-proof rating withstands operation in extremely humid environments like kitchens and pipe rooms. (Except Model LR5051)



Transfer data even during recording Continue to record even when transferring data.



Batteries last up to 2 years

Energy-efficient design provides up to two years of battery life (For the **LR5011** only. Actual battery life depends on model type and settings).



Replace batteries while recording

Recording continues for about 30 seconds even with the battery removed.



Note. With the LR5001, recording is interrupted during battery replacement if the battery is very weak. After batteries are replaced, recording resumes automatically. Previously recorded data is not lost during battery replacement.

Recording capacity up to 7 times previous models

Large internal memory stores 60,000 data points per channel. Long-term recording capability exceeds that of previous models.

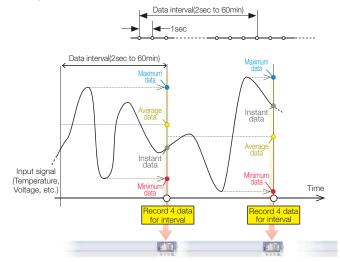
Interval times	Instantaneous value		Statistical value			
1s		16h	40m		-	
2s	1d	9h	20m		8h	20m
5s	3d	11h	20m		20h	50m
10s	6d	22h	40m	1d	17h	40m
15s	10d	10h		2d	14h	30m
20s	13d	21h	20m	3d	11h	20m
30s	20d	20h		5d	5h	
1m	41d	16h		10d	10h	
2m	83d	8h		20d	20h	
5m	208d	8h		52d	2h	
10m	416d	16h		104d	4h	
15m	625d			156d	6h	
20m	833d	8h		208d	8h	
30m	1250d			312d	12h	
60m	2500d			625d		

▲The maximum recording time depends on battery life. The battery may need to be replaced during long-term recording.

⚠ Customers using the previous Model 3636-20 Clamp Logger should note that the LR5051 can only record 15,000 points of average data, vs. 32,000 data points available in the 3636-20.

Record without missing fluctuations

With usual (instantaneous value) recording at long intervals, detailed fluctuations occurring within the intervals are missed. However, with the statistical value recording mode, detailed fluctuations are captured even when they occur during long recording intervals. In STAT mode, measurement is taken every second, and the maximum, minimum, average, and instantaneous values within the specified interval are recorded.



■ Never worry about a dead battery

The worry-free backup function preserves measurement data even after the battery dies.





Never worry about operating errors

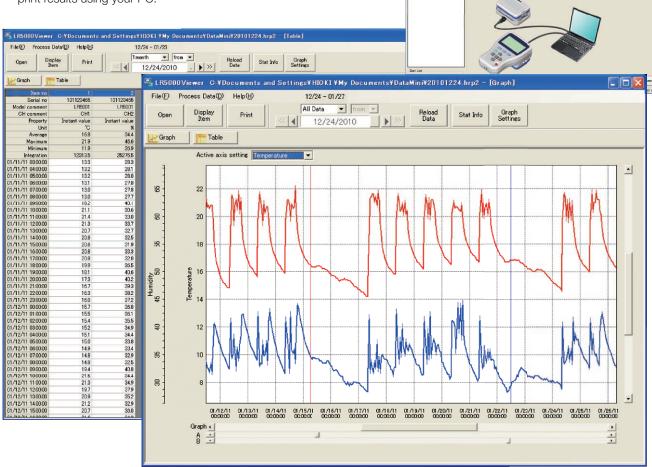
Worry-free backup preserves recorded data even if a new measurement is started by mistake.





Bundled Software Ensures Smooth and Easy Data Analysis

■ Import data to a PC and create graphs
Use the LR5000 Utility program to import Data Logger data to a PC to make graphs and analyze data further. Easily print results using your PC.




Show specific values using the cursor function

Use the A/B cursors to select any location on a graph and display its value. The PC software can also calculate maximum, minimum, and average values between A and B cursors.

Simple file aggregation and management

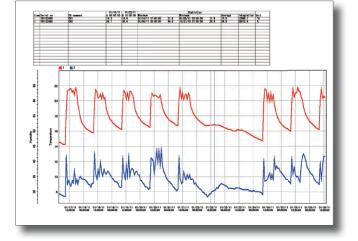
Transferred data can be combined with data previously transferred (from the same Data Logger unit) into one data on the PC.



Display data from former Data Logger models

The PC application also supports data collected from the HIOKI 36XX Series Data Loggers.





Losser Collecto Colle

Print function	•Print graphs •Print statistical data.
Data processing	Scaling Power calculation Energy cost calculation Operating ratio calculation Integration Calculation Calculate between channels
Operating environment	OS:Windows XP (SP2 or later) Windows Vista (SP1 or later) / Windows 7 CPU: 1GHz or more Memory: 512MB or more Interface: USB Free space in hard disk:30MB or more

Communication Adapter and Data Collector Specifications (Product guaranteed for one year)

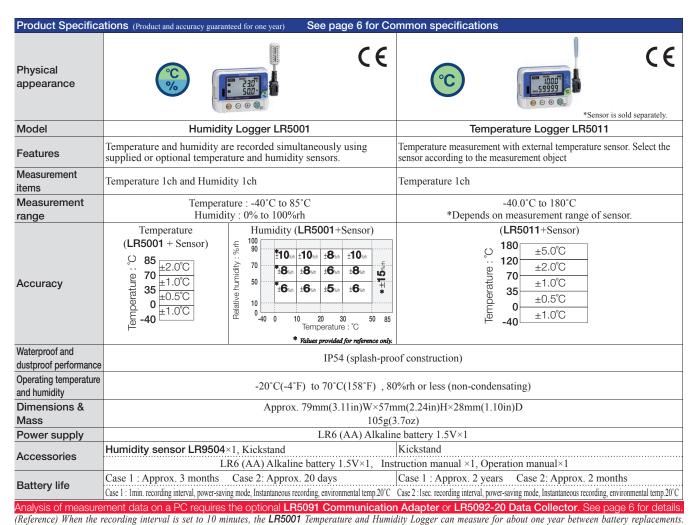
Physical appearance	CE CE					
Model	Communication Adapter LR5091	Data Collector LR5092-20				
Features	•Transfer data from a Data logger to a PC •Transfer Data Logger configurations or clock settings from a PC to the Data Logger	*Collect recorded data from the Data Logger to internal memory or SD card *View collected data in a graph *Transfer Data Logger configurations or clock settings from internal memory or SD card to the Data Logger *Transfer data from a Data Logger to a PC *Transfer Data Logger configurations or clock settings from a PC to the Data Logger				
Interface with Data Logger	Infrared optical communications					
Interface with PC	USB2.0, Full Speed, Series Mini B Receptacle					
Clock functions	-	Auto calender, auto leap year				
Display	-	Dot-matrix LCD (128 × 64 dots)				
Display items	-	Data Logger configurations (Interval, Start/Stop method, Recording mode, Scaling, Alarm, Power-saving mode, Clock, Range) Collected data (Record list, Maximum data, Minimum data, Average, Graph, Value)				
Internal memory capacity of data	-	60,000 data elements ×16ch (instantaneous value mode) 15,000 data elements ×16ch (statistical value mode)				
Removable storage media	-	SD Card (SDHC, Max 32GB) Save data and configurations				
Operating environment	In	doors				
Power supply	DC5V (USB bus power) Maximum rated power 0.5VA	DC3V (LR6 (AA) Alkaline battery 1.5V×2) or DC5V (USB bus power) Maximum rated power 1VA				
Battery life	-	Approx. 12 hours or 500 times of data collection				
Operating temperature and humidity	$0^{\circ}C(32^{\circ}F)$ to $40^{\circ}C(104^{\circ}F)$, 80%rh or less (non-condensating)					
Dimensions & Mass	Approx. 83mm(3.27 in)W×61mm(2.40in)H×19mm(0.75in)D 43g(1.5oz)	91mm(3.58in)W×141mm(5.55in)H×31mm(1.22in)D 215g(7.6oz) (excluding batteries)				
Accessories	USB cable (1m)×1, CD (Application software " LR5000 Utility ") × 1	Instruction manual ×1, Operation manual×1, LR6 (AA) Alkaline battery 1.5V×2, USB cable(1m)×1, CD (Application software "LR5000 Utility") × 1				

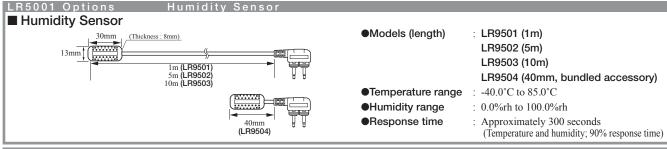
LR5092-20 Option

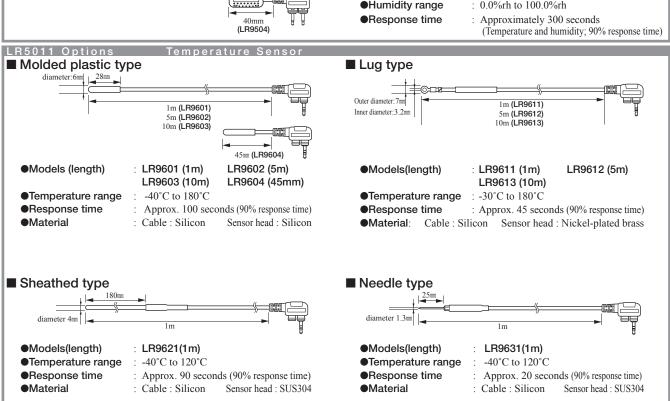
2 sa

SD Memory Card (2GB) Z4001

LR5000 Series Common specifications (Product and accuracy guaranteed for one year)					
Recording interval	1/ 2/ 5/ 10/ 15/ 20/ 30 seconds 1/ 2/ 5/ 10/ 15/ 20/ 30/ 60 minutes	Storage capacity	Instantaneous value mode 60,000 data sets per channel Statistical value mode 15,000 data sets per channel Note. Customers using the previous Model 3636-20 Clamp Logger should note that the LR5051 can only record 15,000 points of average data, vs. 32,000 data points available in the 3636-20.		
Recording	One time recording Stop recording when the memory capacity is full. Endless recording	Display items	Measured value, Interval configration, Date, Time, Alarm, Remaining battery power, Number of data, Maximum data, Minimum data		
methods	Continue recording even when the memory capacity is full. (old data is overwritten.)	Recording start / stop	Recording start Manual start Timer start		
Recording modes	Instantaneous recording Instantaneous values are recorded at every recording interval. Statistical value recording Measure at one second intervals, and record the instantaneous, maximum, minimum, and average values within every recording interval.		Recording stop Manual stop Timer stop When the memory capacity is full (One time recording)		
		Data haaluun	Data from the last recording session is always backed up.		
		Data backup	Back up recorded data and configuration when battery is dead.		
LR5000 Series common options		Interface	Infrared optical communications with LR5091, LR5092-20		
Magnetic Strap Z5004 Wall-mounted Holder LR9901 Not compatible with Model LR5051		Power supply	During battery replacement, recording and clock operations are preserved for about 30 seconds. (Recording operation continues if the battery is replaced within about 30 seconds.) Note. With the LR5001, recording is interrupted during battery replacement if the battery is very weak. After batteries are replaced, recording resumes automatically. Previously recorded data is not lost during battery replacement.		







Product Specifications (Product and accuracy guaranteed for one year) See page 6 for Common specifications					
Physical appearance	C €	50mV 5V 50V			
Model	Instrumentation Logger LR5031	Voltage Logger LR5041, LR5042, LR5043			
Features	For recording 4-20 mA instrumentation signals, etc.	For recording instrumentation signals and measuring analog outputs from sensors and other devices			
Measurement items	For Instrumentation / 0 to 20mA DC, 1ch	DC voltage 1ch			
Measurement range	DC -30.00 to 30.00mA	LR5041: -50.00mV to 50.00mV LR5042: -5.000V to 5.000V LR5043: -50.00V to 50.00V			
Accuracy	±0.5%rdg. ±5dgt. (@23°C±5°C)	±0.5%rdg. ±5dgt. (@23°C±5°C)			
Waterproof and dustproof performance	IP54 (splash-	proof construction)			
Operating temperature and humidity	-20°C(-4°F) to 70°C(158°F), 80%rh or less (non-condensating)				
Dimensions & Mass	Approx. 79mm(3.11in)W×57mm(2.24in)H×28mm(1.10in)D, 105g(3.7oz)				
Power supply	LR6 (AA) Alkaline battery 1.5V×1				
Accessories	Connection Cable LR9801×1, Kickstand Connection Cable LR9802×1, Kickstand LR6 (AA) Alkaline battery 1.5V×1, Instruction manual ×1, Operation manual×1				
Battery life	Case 1: Approx. 2 years Case 2: Approx. 2 months Case 1: Imin. recording interval, power-saving mode, Instantaneous recording, environmental temp 20°C Case 2: I see: recording interval, power-saving mode, Instantaneous recording, environmental temp 20°C				
Other	-	Preheat function (When using preheat function, a separate external power supply is required.)			
Analysis of measure		ion Adapter or LR5092-20 Data Collector. See page 6 for details.			
2 wires		4 wires			

Product Specifications (Product and accuracy guaranteed for one year)		LR5051 Options				
See page 6 for Common specifications			Cord length : Approx. 3m	Cord length : Approx. 3m	Connection cord 9219 is required (sold separately)	
Physical appearance	€ CE	Physical appearance	C € CAT II 600V	C€ CAT III 600V	C€ CAT III 300V	
	*For customers using the previous Model 368-62 O Clamp Logger, please note the difference in recordable average data points available in the LR5061. (Please refer to page 4.)	Model	Clamp on Sensor 9669	Clamp on Sensor CT650	Clamp on Sensor 9695-02	
		Measurable conductor diameter	φ55 mm (2.17") or less, 80 (3.15") × 20 (0.79") mm busbar	φ46 mm (1.81") or less	φ15 mm (0.59") or less	
Model	Clamp Logger LR5051	Primary current rating	1000A AC	500A AC	50A AC	
Features	Recording load current of 50Hz/60Hz	Accuracy (45Hz to 66Hz)	±1.0%rdg. ±0.01%f.s.	±1.5%rdg. ±0.03%f.s	±0.3%rdg. ±0.02%f.s.	
	Recording leak current	Maximum rated voltage to earth	600Vrms (insulated conductor)	600Vrms (insulated conductor	300Vrms (insulated conductor)	
Measurement items	AC Current (2 channels) When Using 9669 : 1000Arange	Maximum allowable input (45 to 66 Hz)	1000A continuous	600A continuous	60A continuous	
Measurement range	When Using CT6500 : 50.00A / 500.0A range When Using 9695-02 : 5.000A / 50.00A range	Dimensions & Mass	99.5 (3.92")W × 188 (7.40")H × 42 (1.65")D mm, 590g (20.8 oz.)	77 (3.03")W × 151 (5.94")H × 42 (1.65")D mm, 360g (12.7 oz.	51 (2.01")W × 58 (2.28")H × 19 (0.75")D mm, 50g (1.8 oz.)	
	When Using 9675 : 500.0mA / 5.000A range When Using 9657-10 : 500.0mA / 5.000A range	Connection Cord 9219(For 9695-02 connection)				
Accuracy	±0.5%rdg. ±5dgt. +Clamp sensor accuracy					
Waterproof and dustproof performance	Not waterproof	Physical	Cord length : Approx. 3m		Cord length : Approx. 3m	
Operating temperature and humidity	-0°C(32°F) to 50°C(122°F) , 80%rh or less (non-condensating)	appearance	C€ CAT III 300V		John The Control of t	
Dimensions & Mass	Approx. 79mm(3.11in)W×70mm(2.76in)H×37mm(1.46in)D, 165g(5.8oz)	Model	Clamp on Leak Sens	sor 9675 Clamp o	Clamp on Leak Sensor 9657-10	
Power supply	LR6 (AA) Alkaline battery 1.5V × 2	Measurable conductor diameter	φ30mm		φ40mm	
Accessories	LR6 (AA) Alkaline battery 1.5V × 2	Primary current rating	10A AC		10A AC	
	Instruction manual ×1, Operation manual×1	Accuracy (45Hz to 66Hz)	±1.0%rdg.±0.005%f.s.		±1.0%rdg.±0.05%f.s.	
	Case 1: Approx. 1 years Case 2: Approx. 1 months	Lag current	1mA(When 10A AC is input) 5m		5mA(When 100A AC is input)	
	Case 1: 1min. recording interval, power-saving mode, Instantaneous recording, environmental temp.20°C Case 2: 1 sec. recording interval,	Maximum rated voltage to earth	` ′		300Vrms (insulated conductor)	
	power-saving mode, Instantaneous recording, environmental temp.20°C	Maximum allowable input (45 to 66 Hz)			0A continuous	
Analysis of measurement data on a PC requires the optional LR5091 Communication Adapter or LR5092-20 Data Collector. See page 6 for details.		Dimensions & Mass	60 (2.36")W × 113 (4. 24 (0.94")D mm, 160g		1")W × 145 (5.71")H × ")D mm, 380g (13.4 oz.)	

42 (1.65")D mm, 380g (13.4 oz.) Note: Company names and Product names appearing in this catalog are trademarks or registered trademarks of various companies

Connection Cable LR9802 (Bundled accessory)



HIOKI E.E. CORPORATION

HEAD OFFICE: 81 Koizumi, Ueda, Nagano, 386-1192, Japan TEL +81-268-28-0562 / FAX +81-268-28-0568 http://www.hioki.co.jp / E-mail: os-com@hioki.co.jp

HIOKI USA CORPORATION: 6 Corporate Drive, Cranbury, NJ 08512 USA TEL +1-609-409-9109 / FAX +1-609-409-9108 http://www.hiokiusa.com / E-mail: hioki@hiokiusa.com

HIOKI (Shanghai) Sales & Trading Co., Ltd.: 1608-1610 Shanghai Times Square Office, 93 Huai Hai Zhong Road, Shanghai, P.R.China POSTCODE: 200021 TEL +86-21-6391-0090/0092 FAX +86-21-6391-0360 http://www.hioki.cn / E-mail: info@hioki.com.cn

Beijing Office :TEL +86-10-5867-4080/4081 Guangzhou Office :TEL +86-20-38392673/2676 HIOKI SINGAPORE PTE.LTD.: 33 UBI AVENUE 3, #03-02 VERTEX, SINGAPORE 408868

TEL +65-6634-7677 FAX +65-6634-7477 E-mail: info@hioki.com.sg

E-mail: Info@nloki.com.sg HIOKI INDIA PRIVATE LIMITED: Khandela House, 24 Gulmohar Colony Indore 452 018 (M.P.), India TEL+91-731-4223901, 4223902 FAX+91-731-4223903 http://www.hioki.in/E-mail: info@hioki.in

DISTRIBUTED BY



서울본사 서울특별시 영등포구 경인로 775(문래동 37!, 에이스하이테크시티 3동 201호) TEL: 070-7872-0701 FAX: 02-2167-3801 E-mail: sales@nubicom.co.kr

고객지원센터 TEL: 070-7872-0701, 080-801-7880 FAX: 02-2167-3802 E-mail: oft@nubicom.co.kr

다고 어구프 대전광역시 유성구 대덕대로 593(도롱동 386-2) 대덕테크비즈센터 203호 TEI: 070-7872-0712 FAX: 042-863-2023 E-mail: inyeom@nubicom.co.kr

Connection Cable LR9801 (Bundled accessory)

(주)누비콤