# 8800SX Digital Radio Test Set



Hybrid Bench and Field Portable Design

2016 Brochure

The most important thing we build is trust




# **Cobham 8800SX Digital Radio Test Set**

The NEW 8800SX expands upon the unprecedented features of the 8800 Series with a new 10 MHz external reference and new software capabilities to further speed testing of today's Land Mobile Radio systems.

With its hybrid portable design, the industry's largest color touchscreen display, ruggedness, internal battery, power accuracy, advanced automated test and alignment, fast VSWR/Return Loss and Cable Fault measurements, the 8800SX offers RF professionals a whole new experience in radio test.

# At A Glance

• Dimensions: 34.3 cm x 29.3cm x 14.6 cm • Display Size: 30.5 cm (12 inches) 17 lbs (Base Unit) Internal, 2.5+ Hours Operation 30 G Shock • Test Range: -140 dBm to 500 Watts • LMR Tests: P25, P25 Phase 2, DMR, NXDN™, dPMR<sup>™</sup>, ARIB T98, FM, AM, DMR Repeater • PTC Test: Tests PTC radios for Class 1 Railroads



• Weight:

• Battery:

• Rugged:



# Hybrid Portable Design

The 8800SX combines the performance and features of a bench-level test set with the portability and ruggedness of a field-level instrument. Weighing only 17 lbs (7.71 kg), an internal battery with 2.5+ hour of operation, and rugged 30 G shock rating, now test professionals will no longer compromise portability for critical test features. Advanced features ranging from automated test and alignment to digital modulation analysis plots to an internal 500 W (4% accuracy) in-line power meter are all available within a one-box solution.



# Unprecedented Display Size and Easy to Use Interface

The 8800SX is designed for maximum test efficiency. With the industry's largest display, ultra-fast store and recall "Presets", and its unique "Fast-Stack" user interface that allows test tiles to be stacked on one another and quickly accessed, test professionals can set up analog and digital tests in seconds and have instant access to more displayed meters and test functions.



8800SX User Interface with "Fast Stack" Tile Access

# Complete Digital and Analog Test Suite

The global land mobile radio (LMR) market is rapidly transitioning from analog to digital. Therefore, test instrumentation must test both legacy analog systems as well as the new emerging digital standards. The 8800S is designed with advanced frequency, power, and modulation analysis instruments for both analog and digital systems.

# The 8800SX LMR System Tests:

- P25
- DMR
- dPMR

AM

FM

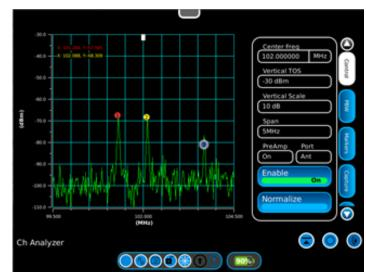
• Positive Train Control

- P25 Phase 2
- NXDN
- ARIB T98

- Analog Test Features:
  - Audio Oscilloscope
  - Channel Analyzer
  - Dual Modulation Source
  - Audio Function Generator
  - Tone Remote/Two-Tone/Tone Sequential
  - Meters
    - RF Error RF Power
    - Frequency SINAD
    - Distortion Audio Frequency
    - Audio Level DMM
    - SNR

#### Gen 1 136.0250 AF BA 5k U 25 Receiver Modulation SINAD 2.991 60.00 dB AF Co kF Error Hz 1.000 0.00 RSSI .50.3 Oscilloscope alog Demod

Example Analog Test Setup



Channel Analyzer with Markers

# Expanded Channel Analzyer with Markers

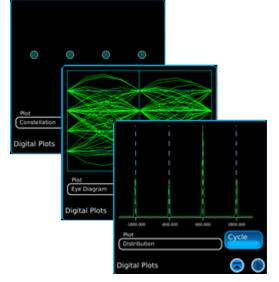
The channel analyzer offers a unique expanded display mode, which dedicates the entire screen to the analyzer. Combining the expanded mode with the industry's largest color display provides test professionals with an easy-to-see spectrum display; regardless of the test distance.

The channel analyzer now sweeps approximate four times per second and offers up to six color markers for identifying signals and interference. An on-screen marker table provides users with instant frequency, level, and delta information on monitored signals.



# Digital Test Features:

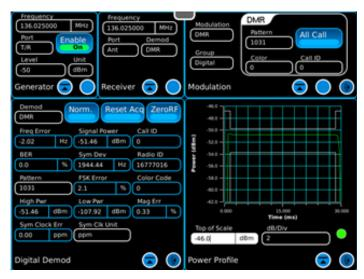
- Digital Test Patterns
- Distribution, Constellation, Eye Diagram Plots
- TDMA Burst Profile with Mask for DMR and P25 Phase 2
- Digital Voice Quality Verification
- Meters
  - Signal Power Slot Power
  - FSK Error Symbol Deviation
  - Magnitude Error Symbol Clock Error



Modulation Analysis Plots

# DMR Burst Power Profile Plot

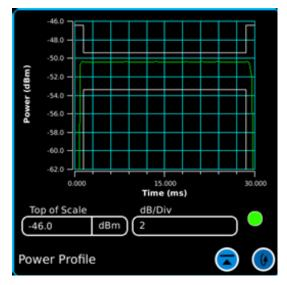
DMR is an ETSI standard with specific pass and fail parameters defined for the TDMA burst power in a slot. The Burst Power Profile plot on the 8800SX captures and displays the power profile of the burst in the active slot. Additionally, the 8800SX offers an **exclusive** pass and fail mask, defined with the ETSI standard's burst profile parameters, to visually indicate incorrect burst power. Proper bursts will display in green while burst errors will display in red.



Example Digital Test Setup

# **Digital Modulation Plots**

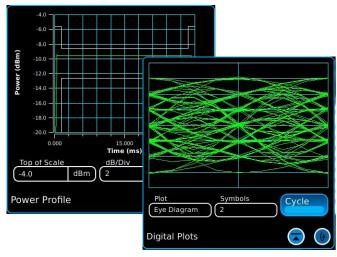
Proper analysis of a radio's modulator requires digital modulation analysis plots, such as Distribution, Eye Diagram, and Constellation. These plots provide visual diagnostics of issues, such as deviation and symbol clock errors, to catch failing radios before they are deployed. The 8800SX provides these plots as well as an exclusive "Cycle" features, which allows ultra-fast toggling between the digital plots; ensuring full analysis in minimal time.



DMR Burst Profile Plot with Mask

#### P25 Phase 2 Analysis

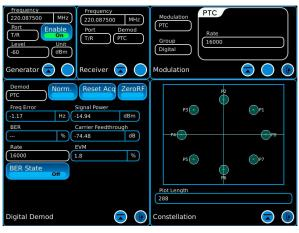
P25 Phase 2, as part of the TIA/EIA-102 Technical Standard requires analysis of the TDMA burst profile as well as tests specific to P25 Phase 2 modulation. The 8800SX provides analysis of the HDQPSK downlink and HCPM uplink modulation formats used in the Phase 2 standard.



P25 Phase 2 Screen Shots

#### Positive Train Control Analysis

Recently enacted laws require that railroads provide remote monitoring and control of trains to ensure that the US railroad system provides the highest level of safety available. The 8800SX provides a Positive Train Control option that allows Class 1 railroad operators the ability to test their radio control systems in the field or in the lab to ensure that the radio meets stringent PTC RF parameters.







Meters with Color Pass/Fail Indicators

# **Color Meters**

The 8800SX features color-coded meters for quick indication of pass and fail test results. Using the configuration tile, upper and lower limits for each meter can be set and saved by the user. Measurements that exceed the set limits will display "red" for values above the limit and "blue" for values below the limit. Now test professionals can perform fast "Go, No-Go" measurements simply by monitoring meter color indications.



## **Frequency List**

Land mobile radios are often tested at multiple frequencies, which requires the various transmit and receive frequencies to be set on the test instrument, which can be time consuming. The 8800SX' frequency list feature provides a quick and easy way to test multiple frequencies. Frequency lists can be created using a configuration tool that allow users to:

- Create, Edit and Store Frequency Lists
- Set 8800SX Generator and Receiver Frequencies and Generator Level
- Add CTCSS, DCS codes for Analog Testing
- Add NAC, Color, CC, or RAN Code for Digital Testing

#### **Digital Voice Tests**

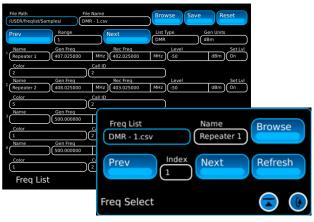
The 8800SX provides digital voice quality testing with its unique Record & Playback feature for P25, DMR, dPMR, NXDN, and ARIB T98 radio systems. Now users can record live voice from a radio under test, regardless of vocoder type, and play back the recording to the radio for audio quality verification. An "ideal" audio recording can be saved for each digital modulation type (P25, DMR, etc.) allowing for fast play back and audio quality verification of the radio under test.

#### **Quick Presets**

The Presets feature allows for common analog and digital tests to be set up in seconds on the 8800SX. Three default presets and seven user-defined presets are included. A Preset saves open tiles, tile locations, modulation type, audio routing, and filter settings.

#### Internal In-Line Power Meter

The 8800SX features an optional internal, 500 W in-line power meter with 4% accuracy. In-line power meters are especially useful test tools at remote repeater sites with high-power transmitters and cable/antenna networks. Now test professionals can measure true average and peak power, including VSWR. Since the in-line meter is built-in, you can ensure that this valuable tool will not be forgotten.



Frequency Select Control and Configuration Tiles



Record & Playback Tile for Voice Quality Testing



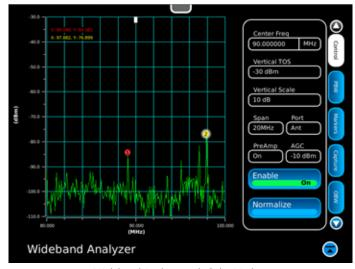
Presets Manager



In-Line Power Meter Tile

#### Wideband Analyzer

In addition to the full suite of field-level test instrumentation, the 8800SX features a 50 MHz Wideband Analzyer with six color markers. This powerful feature allows desired signals, interferes, and other spectrum anomalies to be viewed. Screen hold and capture features provide instant storage of screen images to be saved and exported to a PC for later analysis and documentation.



Wideband Analyzer with Color Markers

# **Tracking Generator**

RF professionals maintain antenna transmission networks and tune duplexers, in addition to radio tests. With the optional tracking generator (88XXOPT10) and Precision VSWR/DTF Kit (114348), the 8800SX provides a simple, fast tool for VSWR, Return Loss, Insertion Loss, and Distance to Fault measurements.

The 8800SX' soft case permits complete operation of the test set while inside the case. It is also specially designed with compartments for the return loss bridge and power divider, which allows for VSWR, Return Loss, and Distance-to-Fault measurements to be performed *in the case*. This exclusive feature test set up and ensures that these important accessories are not forgotten.



Tracking Generator with VSWR Measurement



The 8800SX in Soft Case with Return Loss Bridge Connected



#### Auto-Test

The 8800SX is designed for complete automated radio test and alignment for analog and digital radios. Using the accurate instrumentation and high-speed remote command architecture, the 8800SX optimizes radio performance in minutes; with minimal human interaction.

Available automated tests and alignments are available for various radio manufacturers, such as Motorola MOTOTRBO<sup>™</sup>. A complete list of supported manufacturers is provided in the options section.

Meta Radio - OEM Motorola APX	Model Band H97TG Align & Test	Read Radio
Summary Tests	Dual band (Fish (Sikip (A)bort (R)unning	Run
Radio Information		Last Results
Reference Oscillator		
Front End		Browse Results
Power Char Points		
Power Characterization		Manage Config
PA Saturation Reference		Cable Loss
Deviation Balance		
Tx Power		Select All
Tx Parametrics		
RxBER		Deselect All
Auto Test		$\overline{\mathbf{o}}$



The 8800SX provides a unique test result for each radio tested. The test result includes Date/Time, Radio Model Number, Serial Number, Firmware Version, and other information uniquely identifying the radio under test. It also includes the specific results of each test and alignment performed.

Test results are automatically stored and can be exported through USB to an external PC for printing and for documentation purposes.



The 8800SX Auto-Test Setup

Multiple automated test and alignment options can be installed on the 8800SX. Operators are only required to know radio type, such as Motorola MOTOTRBO; not radio model number. The unique "Read Radio" feature queries the radio to gather the specific model number, as well as apply the specific test and alignment parameters for that model number as determined by the manufacturers. Specific tests and alignments can be selected and configured. Pressing "Run" enables the program and executes the selected tests.

The 8800SX also provides the required DMM with an optional Current Shunt for doing critical MOTOTRBO mobile radio power alignments.

Results					
	Aer	oflex Automatic			0
Date/Time Unit Type Serial Number Version	: 02182015-151 : 880X : 11111 : 1_0_3550				
Model Number Serial Number	: H97TGD9Pw1AN : 655AER0001		e : 13.00.05 P : 13.00.05		
Secure	: 13.00.01 : 13.00.01 : AES DES XL DES O	Tunin	r : 20.02.10 g : 01.10.02		
Freq Band	: 800/VHF				
Radio Informat Frequency Erro	ion(0:01): PASS				
Freq(Mtz) 869.8875	Lower Limit(Hz) -250	Reading(Hz) 132.00	Upper limit(Hz) 250	PASS	

Test Results Summary

# Select 8800SX Accessories Overview

# Soft Case

# 114478

The soft case allows full operation of the 8800SX while inside the case. The laptop style design is lightweight and provides extra protection during field operation. Storage pockets provide extra space for spare batteries, test cables, etc.

# Hard Transit Case

#### 114477

The hard transit case features form-fitted slots for the 8800SX, protective cover, precision VSWR/DTF Kit, power supply, 150 W attenuators, spare battery, and more.

# Precision DTF/VSWR Accessory Kit 114348

This accessory kit provides all items necessary for accurate and VSWR, Return Loss, and Distance-to-Fault measurement. The kit includes a case, return loss bridge, power divider, 50  $\Omega$  calibrator, and two N-type test cables specifically designed for the 8800SX.

# Bird 5017D Thru-Line Power Sensor 92793

The 8800SX also supports the Bird 5017D Thru-Line Power Sensor as an external power meter for users that already have the 5017D. This capability requires 88XXOPT13 and provides simultaneous forward and reverse power measurements up to 500 W and VSWR measurements that are displayed on the 8800SX screen.











# 8800SX Options and Accessories

# 139942

8800SX Digital Radio Test Set

#### Standard Accessories

Fuse, 5 A, 32 V, Mini Blade AC Power Cord - USA AC Power Cord - Europe Adapter, N(m) to BNC(f), Qty 3 Internal Battery Power Supply AC Power Cord - China AC Power Cord - UK Front Cover

#### **Options**

- 113334 88000PT01 DMR
- 113335 88000PT02 dPMR
- 113336 88000PT03 NXDN
- 113337 88000PT04 P25
- 138895 88000PT05 P25 Phase 2
- 140215 88000PT06 DMR Repeater Test
- 113338 88000PT09 ARIB T98
- 113339 88000PT10 Tracking Generator
- 113340 88000PT11 Occupied Bandwidth
- 113309 88000PT12 Internal Precision Power Meter (Meter + Sensor)
- 113342 88000PT13 External Precision Thru-Line Meter (for use with Bird WPS Sensor)
- 113343 88000PT14 PTC
- 113344 88000PT15 AAR Channel Plan
- 139836 88000PT20 R&S NRT-Z Power Sensor Support
- 139837 88000PT21 Selectable Notch Filters
- 139838 88000PT22 SNR Meter
- 138525 88000PT101 Kenwood NXDN Auto-Test
- 138526 88000PT102 Kenwood 5X20 P25 Series Auto-Test
- 138527 88000PT103 Motorola APX Auto-Test
- 138528 88000PT104 Motorola MOTOTRBO<sup>™</sup> Auto-Test
- 139315 88000PT105 Motorola ASTRO<sup>®</sup> 25 XTS<sup>®</sup>/XTL<sup>™</sup> Auto-Test

#### Languages

- 113350 88000PT300 Simplified Chinese
- 113351 88000PT301 Traditional Chinese

113352	88000PT302 Spanish
113353	88000PT303 Portuguese
113354	88000PT304 Malay/Indonesian
113355	88000PT305 Korean
113356	88000PT306 Arabic
113357	88000PT307 Polish
113358	88000PT308 Russian
113359	88000PT309 Japanese
113360	88000PT310 German
113361	88000PT311 French
139625	88000PT312 Italian

#### Accessories

- 138313 Calibration Certificate 8800 Series
- 82560 AC27003 Attenuator 20 dB/150 W
- 67076 Spare Internal Battery
- 114479 External Battery Charger
- 114477 Hard Transit Case
- 114478 Soft Carrying Case
- 114475 Antenna Kit
- 114348 Precision DTF/VSWR Accessory Kit for 8800
- 63927 AC25081 Site Survey Software
- 92793 5017D Bird Power Sensor
- 114312 Mounting Bracket
- 112861 Microphone
- 62404 DC Cord/Cigarette Adapter
- 63936 AC24009 DMM Test Leads
- 112277 10 AMP Current Shunt, 0.01 Ohm
- 67411 Scope Probe Kit

## **Extended Warranties**

- 114481 Extended Standard Warranty 36 Months
- 114482 Extended Standard Warranty 60 Months
- 114483 Extended Standard Warranty 36 Months with Scheduled Calibration
- 114484 Extended Standard Warranty 60 Months with Scheduled Calibration



#### Cobham AvComm

10200 W York Street Wichita, KS 67215, USA T: (316) 522-4981 E: AvComm.TechSales@aeroflex.com

# www.cobham.com

Part No. 2031BR, Issue 1, 03/16

Designed and produced in England by Generator (Creative Energy) Ltd – Telephone: +44 (0)1425 651951 e-mail: info@generator.uk.com Whilst every effort is made to ensure the accuracy of the information contained in this brochure, no responsibility can be accepted for any errors or omissions. All photography is copyright and is used with thanks to the respective owners.



CUK0908

This paper contains 50% recycled fibres and is bleached in a totally chlorine free process. The virgin fibre content of this paper is elemental chlorine free and comes from managed forests.